

# CONTENTS

05	APARTMENT 15	36
07	APARTMENT 16	37
	APARTMENT 17	38
	APARTMENT 18	39
	APARTMENT 19	40
15	APARTMENT 20	41
17	APARTMENT 21	42
	APARTMENT 22	43
	APARTMENT 23	44
22	APARTMENT 24	45
23	APARTMENT 25	46
24	APARTMENT 26	47
25	APARTMENT 27	48
26	APARTMENT 28	49
27	APARTMENT 29	50
28	APARTMENT 30	51
29	APARTMENT 31	52
30	APARTMENT 32	53
31	APARTMENT 33	54
32	APARTMENT 34	55
33	THE MILLHOUSE LOCATION	56
34	CONTACT DETAILS	57
35		
	07 09 11 13 15 17 19 21 22 23 24 25 26 27 28 29 30 31 32 33	07    APARTMENT 16      09    APARTMENT 17      11    APARTMENT 18      13    APARTMENT 19      15    APARTMENT 20      17    APARTMENT 21      19    APARTMENT 22      21    APARTMENT 23      22    APARTMENT 24      23    APARTMENT 25      24    APARTMENT 26      25    APARTMENT 27      26    APARTMENT 28      27    APARTMENT 30      29    APARTMENT 31      30    APARTMENT 32      31    APARTMENT 33      32    APARTMENT 34      33    THE MILLHOUSE LOCATION      34    CONTACT DETAILS





# COME HOME TO THE MILLHOUSE

The Millhouse is a new and stylish development of 34 contemporary two and three-bedroom apartments for Paisley. Set over five storeys, our stunning apartments occupy a prime location in the historic town.

Balconies and penthouse apartments overlook the White Cart Water with some enjoying panoramic views of Paisley's Victorian Town Hall and its iconic Abbey.

Our collection of apartments include modern appliances and luxury finishes throughout with kitchens designed by Howdens and bathrooms from luxury brand, Porcelanosa.



# A VIEW OF HISTORY

The Millhouse offers modern living in the heart of Paisley centre with excellent transport links to connect commuters to Glasgow city centre. The new development is in walking distance from Gilmour Street Train Station and bus links as well as being in close proximity to Glasgow International Airport.

With only 34 apartments in the collection, this is a truly unique opportunity to acquire and live at The Millhouse. Many of the luxury apartments come with balconies to the front with spectacular views over to Paisley's iconic Abbey and the Town Hall as well as views to the Anchor Mill.

The Millhouse is delighted to also bring new café/restaurants to the bustling town, located on the ground floor, and adding to the local amenities including shops, bars, cafes and sporting venues, already on your doorstep.



# A ROOM FOR YOU

Contemporary living spaces serve to complement modern living with stunning views over Paisley.

Each of the apartments are designed with welcoming neutral décor, ready for you to add your style and personality.

Personalising your home can be made easier with the help of our dedicated Customer Liaison Manager, who can discuss a choice of upgrades to personalise your new home.





# A PLACE TO RELAX

Our collection of apartments include bathrooms and en-suites designed by luxury brand, Porcelanosa. We will work with you to create your dream bathroom with a choice of tiling to choose from.





# A PLACE TO LIVE

We will work with leading kitchen provider Howdens to provide stunning designer kitchens from its Greenwich range.

Their sleek-looking contemporary style is available in a choice of colours including popular dove greys, whites and gloss finishes.

Our team will be on hand to help you make the right choice and to walk you through the process every step of the way.







# NEW MEETS OLD

Whether you are a first-time buyer or you are downsizing, there is no better location in the town for modern living than The Millhouse.


Selected plots are available for parking on request from our sales agent and there is parking in the surrounding areas with residents eligible for a free permit, on request.

Attractive communal spaces and modern entry to maintain building security are maintained by the appointed factor.

# HISTORY ON YOUR DOORSTEP

Rising from the banks of the White Cart Water, The Millhouse enjoys spectacular views over Paisley's iconic Abbey, dating back to the 12th century, and is located adjacent to the town's historic Anchor Mill.





# **SPECIFICATIONS**

### **INTERIOR FINISHES**

Figured flat faced veneer doors.

Chrome Designer ironmongery.

Satin wood finish to skirting and facings.

Decoration in a neutral palette.

### WALL AND FLOOR FINISHES

Quality designer ceramic wall tile and flooring by Porcelanosa with a contemporary finish to bathrooms and en suites.

Feature wall in bathrooms.

### **KITCHENS**

Subject to timing, a choice of fully fitted kitchens by kitchen designer Howdens are available to early purchasers, and, as standard, feature:

Quality contemporary flat panelled kitchens.

Decoration in a neutral palette.

Induction hob.

Stainless steel hood.

Stainless steel oven.

Stainless steel sink, drainer and monobloc chrome tap.

Integrated washer dryer.

Integrated dishwasher.

Integrated fridge/freezer.

### BATHROOMS

Contemporary white ceramic sanitary ware.

Contemporary chrome filler taps.

Large format, square edged, feature wall tiling (full height to wet areas).

Decoration in a neutral palette.

Shower over bath.

Mirror on wall above vanity unit/whb/wc.

### **EN SUITES**

Contemporary white ceramic sanitary ware.

Electric charge shaver point.

Clear glass and chrome shower enclosure.

Thermostatic chrome valve shower with large wall mounted shower head.

Large format, square edged, feature wall tiling (full height to wet areas).

Decoration in a neutral palette.

### **BUILT IN WARDROBES**

Built in double wardrobes with chrome hanging rail and top shelf to master bedroom.

### **ELECTRICAL**

Recessed led lighting to kitchen, ensuites and bathrooms.

Pendant light fittings to lounge, hall and bedrooms. Sky/digital/cable connection points in lounge and master bedroom for customer connection.

Telephone points in lounge and master bedroom.

Heat and/or smoke detection system including CO and CO2 detectors.

### **HEATING AND SERVICES**

Gas fired combination boiler central heating to each apartment.

Thermostatically controlled radiators.

Chrome towel radiator to bathroom and en suite.

### SECURITY FEATURES

Audio security door entry system.

Electronic security alarm to all ground floor apartments.

Security dusk till dawn lighting to external areas. Lift access to all floors.




The details contained in this brochure are believed to be correct at the time of publication (September 2021). However, their accuracy is not guaranteed, and they do not form part of a contract. It should be noted that area and room measurements are approximate only, may be taken at the longest and widest points of any rooms and the 3D floorplan illustrations may not be to scale. Images and CGis are for guidance only and are of a typical apartment within the development. Kitchen and bathroom choices are available subject to the build schedule and the specification listed is subject to change at the developers' discretion.



# PLOT LOCATOR

## APARTMENT 01





### TWO BEDROOM, GROUND FLOOR WITH TERRACE

800 sq ft   74.3 sq	m	
KITCHEN/LOUNGE	19'1" x 16'8"	581cm x 512cm
BATHROOM	9'5" x 6'3"	290cm x 193cm
BEDROOM 1	14'5" x 9'5"	443cm x 290cm
ENSUITE	7'4" x 4'9"	226cm x 150cm
BEDROOM 2	12'0" x 9'5"	366cm x 290cm
TERRACE	17'10" x 3'7"	546cm x 113cm

Measurement taken at longest and widest point



<sup>•</sup> Any areas or measurements are approximate



### TWO BEDROOM, GROUND FLOOR WITH TERRACE

706 sa ft	1	65.	.6	sa	m	
-----------	---	-----	----	----	---	--

LOUNGE/KITCHEN	19'1" x 11'8"	581cm x 360cm
BATHROOM	9'3" x 5'6"	284cm x 170cm
BEDROOM 1	13'7" x 10'8"	417cm x 329cm
ENSUITE	7'7"x 5'4"	236cm x 163cm
BEDROOM 2	11'2" x 9'1"	342cm x 278cm
TERRACE	21'2" x 3'7"	646cm x 113cm

- Measurement taken at longest and widest point
  Any areas or measurements are approximate

# BRIDGE STREET

# APARTMENT 03



### TWO BEDROOM, FIRST FLOOR WITH TERRACE

800 sq	ft	74.3 sq	m
--------	----	---------	---

KITCHEN/LOUNGE	19'1" x 16'8"	581cm x 512cm
BATHROOM	9'5" x 6'3"	290cm x 193cm
BEDROOM 1	14'5" x 9'5"	443cm x 290cm
EN SUITE	7'4" x 4'9"	225cm x 150cm
BEDROOM 2	12'1" x 9'5"	368cm x 290cm
TERRACE	14'2" x 3'6"	433cm x 111cm

- Measurement taken at longest and widest point
- Any areas or measurements are approximate



23 | The Millhouse The Millhouse | 24



### TWO BEDROOM, FIRST FLOOR WITH TERRACE

777 sq ft   72.2 sq m		
LOUNGE/KITCHEN	19'2" x 17'1"	584cm x 522cm
BATHROOM	9'2" x 5'4"	280cm x 164cm
BEDROOM 1	14'1" x 9'6"	431cm x 292cm
ENSUITE	8'8" x 4'9"	268cm x 150cm
BEDROOM 2	12'8" x 9'4"	389cm x 287cm
TERRACE	17'6" x 3'6	536cm x 111cm

- Measurement taken at longest and widest point
  Any areas or measurements are approximate

# **APARTMENT 05**



### TWO BEDROOM, FIRST FLOOR WITH TERRACE

772 sq ft   71.8 sq m		
LOUNGE/KITCHEN	19'2" x 15'6"	585cm x 477cm
BATHROOM	8'2" x 6'4"	249cm x 194cm
BEDROOM 1	13'1" x 8'5"	400cm x 258cm
EN SUITE	7'3" x 6'3"	222cm x 193cm
BEDROOM 2	10'6" x 8'4"	322cm x 257cm
TERRACE	16'5" x 4'1"	502cm x125cm

- Measurement taken at longest and widest point
  Any areas or measurements are approximate



25 | The Millhouse The Millhouse | 26

BRIDGE STREET



### TWO BEDROOM, FIRST FLOOR WITH TERRACE

830 sq ft   77.1 sq m		
LOUNGE/KITCHEN/	17'5" x 17'4"	535cm x 532cm
BATHROOM	7'2" x 6'4"	218cm x 196cm
BEDROOM 1	10'6" x 9'5"	312cm x 290cm
EN SUITE	7'3" x 5'2"	222cm x 158cm
BEDROOM 2	9'5" x 9'6"	291cm x 292cm
TERRACE	15'2" x 4'1"	465cm x 125cm

- Measurement taken at longest and widest point
  Any areas or measurements are approximate

# APARTMENT 07



### TWO BEDROOM, FIRST FLOOR

638 sq ft   59.3 sq n	า	
LOUNGE/KITCHEN	17'6" x 13'1"	536cm x 402cm
BATHROOM	7'5" x 6'4"	228cm x 196cm
BEDROOM 1	12'1" x 10'7"	369cm x 325cm
EN SUITE	7'3" x 4'7"	222cm x 143cm
BEDROOM 2	11'1" x 10'8"	337cm x 329cm

- Measurement taken at longest and widest point
  Any areas or measurements are approximate



The Millhouse | 28 27 | The Millhouse

BRIDGE STREET





### TWO BEDROOM, FIRST FLOOR

684 sq ft   63.6 sq m		
LOUNGE/KITCHEN	17'6" x 13'2"	535cm x 402cm
BATHROOM	8'0"x 6'6"	245cm x 201cm
BEDROOM 1	11'8" x 11'3"	358cm x 344cm
EN SUITE	7'3" x 5'4"	224cm x 164cm
BEDROOM 2	11'4" x 9'5"	349cm x 291cm

- Measurement taken at longest and widest point
  Any areas or measurements are approximate



### TWO BEDROOM, FIRST FLOOR

727 sq ft   67.5 sq n	า	
KITCHEN/LOUNGE	18'1" x 16'2"	552cm x 494cm
BATHROOM	7'1" x 6'3"	216cm x 191cm
BEDROOM 1	11'9" x 9'4"	362cm x 288cm
EN SUITE	7'1" x 4'7"	215cm x 142cm
BEDROOM 2	12'4" x 9'5"	377cm x 288cm

- Measurement taken at longest and widest point
  Any areas or measurements are approximate



The Millhouse | 30 29 | The Millhouse



### TWO BEDROOM, SECOND FLOOR WITH TERRACE

800 sq ft   74.3 sq m		
LOUNGE/KITCHEN	19'1" x 16'8"	581cm x 512cm
BATHROOM	9'5" x 6'3"	290cm x 193cm
BEDROOM 1	14'5" x 9'5"	443cm x 290cm
EN SUITE	7'4" x 4'9"	225cm x 150cm
BEDROOM 2	12'1" x 9'5"	368cm x 290cm
TERRACE	14'2" x 3'6"	433cm x 111cm

- Measurement taken at longest and widest point
  Any areas or measurements are approximate

# **APARTMENT 11**



### TWO BEDROOM, SECOND FLOOR WITH TERRACE

777 sq ft   72.2 s	sq m	
LOUNGE/KITCHEN	19'2" x 17'1"	584cm x 522cm
BATHROOM	9'2" x 5'4"	280cm x 164cm
BEDROOM 1	14'1" x 9'6"	431cm x 292cm
EN SUITE	8'8" x 4'9"	268cm x 150cm
BEDROOM 2	12'8" x 9'4"	389cm x 287cm
TERRACE	17'6"x 3'6"	536cm x 111cm

- Measurement taken at longest and widest point
  Any areas or measurements are approximate



BRIDGE STREET

The Millhouse | 32 31 | The Millhouse

BRIDGE STREET



### TWO BEDROOM, SECOND FLOOR WITH TERRACE

772 sq ft   71.8 sq m		
LOUNGE/KITCHEN	19'2" x 15'6"	584cm x 477cm
BATHROOM	8'2" x 6'4"	249cm x 194cm
BEDROOM 1	13'1" x 8'5"	400cm x 258cm
EN SUITE	7'3" x 6'3"	222cm x 193cm
BEDROOM 2	10'6" x 8'4"	322cm x 257cm
BEDROOM 3	16'5" x 4'1"	502cm x 125cm

- Measurement taken at longest and widest point
  Any areas or measurements are approximate



# **APARTMENT 13**



### TWO BEDROOM, SECOND FLOOR WITH TERRACE

830 sq ft   77.1 sq m		
LOUNGE/KITCHEN	17'5" x 17'4"	535cm x 532cm
BATHROOM	7'2" x 6'4"	218cm x 196cm
BEDROOM 1	10'6" x 9'5"	312cm x 290cm
EN SUITE	7'3" x 5'2"	222cm x 158cm
BEDROOM 2	9'5" x 9'6"	291cm x 292cm
TERRACE	15'2" x 4'1"	465cm x 125cm

- Measurement taken at longest and widest point
- Any areas or measurements are approximate




The Millhouse | 34



### TWO BEDROOM, SECOND FLOOR

638 sq ft   59.3 sq m		
LOUNGE/KITCHEN	17'6" x 13'1"	536cm x 402cm
BATHROOM	7'4" x 6'4"	228cm x 196cm
BEDROOM 1	12'1" x 10'7"	369cm x 325cm
EN SUITE	7'3" x 4'7"	222cm x 143cm
BEDROOM 2	11'1" x 10'8"	337cm x 329cm

- Measurement taken at longest and widest point
  Any areas or measurements are approximate



# **APARTMENT 15**



### TWO BEDROOM, SECOND FLOOR

684 sq ft   63.6 sq i	m		
LOUNGE/KITCHEN	17'5" x 13'2"	535cm x 402cm	
BATHROOM	8'0" x 6'6"	245cm x 201cm	
BEDROOM 1	11'8" x 11'3"	358cm x 344cm	
EN SUITE	7'3" x 5'4"	224cm x 164cm	
BEDROOM 2	11'4" x 9'5"	349cm x 291cm	

- Measurement taken at longest and widest point
  Any areas or measurements are approximate

BRIDGE STREET

The Millhouse | 36 35 | The Millhouse



### TWO BEDROOM, SECOND FLOOR

727 sq ft   67.5 sq m		
KITCHEN/LOUNGE	18'1" x 16'2"	552cm x 494cm
BATHROOM	7'1" x 6'3"	216cm x 191cm
BEDROOM 1	11'9" x 9'4"	362cm x 288cm
EN SUITE	7'1" x 4'7"	215cm x 142cm
BEDROOM 2	12'4" x 9'5"	377cm x 288cm

- Measurement taken at longest and widest point
  Any areas or measurements are approximate



## **APARTMENT 17**



### TWO BEDROOM, THIRD FLOOR WITH TERRACE

800 sq ft   74.3 sq m		
KITCHEN/LOUNGE	19'1" x 16'8"	581cm x 512cm
BATHROOM	9'5" x 6'3"	290cm x 193cm
BEDROOM 1	14'5" x 9'5"	443cm x 290cm
EN SUITE	7'4" x 4'9"	225cm x 150cm
BEDROOM 2	12'1" x 9'5"	368cm x 290cm
TERRACE	14'2"x 3'6"	433cm x 111cm

- Measurement taken at longest and widest point
  Any areas or measurements are approximate



The Millhouse | 38 37 | The Millhouse



### TWO BEDROOM, THIRD FLOOR WITH TERRACE

777 sq ft   72.2 sq m	1	
LOUNGE/KITCHEN	19'2" x 17'1"	584cm x 522cm
BATHROOM	9'2" x 5'4"	280cm x 164cm
BEDROOM 1	14'1" x 9'6"	431cm x 292cm
ENSUITE	8'8" x 4'9"	268cm x 150cm
BEDROOM 2	12'8" x 9'4"	389cm x 287cm
TERRACE	17'6"x 3'6"	536cm x 111cm

- Measurement taken at longest and widest point
  Any areas or measurements are approximate



# **APARTMENT 19**



### TWO BEDROOM, THIRD FLOOR WITH TERRACE

19'2" x 15'6"	585cm x 477cm
8'2" x 6'4"	249cm x 194cm
13'1" x 8'5"	400cm x 258cm
7'3" x 6'3"	222cm x 193cm
10'6" x 8'4"	322cm x 257cm
16'5" x 4'1"	502cm x125cm
	8'2" x 6'4" 13'1" x 8'5" 7'3" x 6'3" 10'6" x 8'4"

- Measurement taken at longest and widest point
  Any areas or measurements are approximate



The Millhouse | 40 39 | The Millhouse



### TWO BEDROOM, THIRD FLOOR WITH TERRACE

830 sq ft   77.1 sq m		
LOUNGE/KITCHEN/	17'5" x 17'4"	535cm x 532cm
BATHROOM	7'2" x 6'4"	218cm x 196cm
BEDROOM 1	10'6" x 9'5"	312cm x 290cm
EN SUITE	7'3" x 5'2"	222cm x 158cm
BEDROOM 2	9'5" x 9'6"	291cm x 292cm
TERRACE	15'2" x 4'1"	465cm x 125cm

- Measurement taken at longest and widest point
  Any areas or measurements are approximate

# **APARTMENT 21**



### TWO BEDROOM, THIRD FLOOR

536cm x 402cm
228cm x 196cm
369cm x 325cm
222cm x 143cm
337cm x 329cm

- Measurement taken at longest and widest point
  Any areas or measurements are approximate



The Millhouse | 42 41 | The Millhouse

BRIDGE STREET



### TWO BEDROOM, THIRD FLOOR

684 sq ft   63.6 sq m		
LOUNGE/KITCHEN	17'6" x 13'2"	535cm x 402cm
BATHROOM	8'0" x 6'6"	245cm x 201cm
BEDROOM 1	11'8" x 11'3"	358cm x 344cm
EN SUITE	7'3" x 5'4"	224cm x 164cm
BEDROOM 2	11'4" x 9'5"	348cm x 291cm

- Measurement taken at longest and widest point
  Any areas or measurements are approximate

# BRIDGE STREET

# **APARTMENT 23**



### TWO BEDROOM, THIRD FLOOR

727 sq ft   67.5 sq m		
LOUNGE/KITCHEN	18'1" x 16'2"	552cm x 494cm
BATHROOM	7'1" x 6'3"	216cm x 191cm
BEDROOM 1	11'9" x 9'4"	362cm x 288cm
EN SUITE	7'1" x 4'7"	215cm x 142cm
BEDROOM 2	12'4" x 9'5"	377cm x 288cm

- Measurement taken at longest and widest point
  Any areas or measurements are approximate



The Millhouse | 44 43 | The Millhouse



### TWO BEDROOM, FOURTH FLOOR WITH TERRACE

730 sq ft   67.9 sq m	)	
LOUNGE/KITCHEN	16'8" x 15'0"	512cm x 457cm
BATHROOM	9'5" x 6'3"	290cm x 193cm
BEDROOM 1	14'5" x 9'5"	443cm x 290cm
EN SUITE	7'3" x 4'9"	225cm x 150cm
BEDROOM 2	12'1" x 9'5"	368cm x 290cm
TERRACE	16'5" x 2'10"	504cm x 90cm

- Measurement taken at longest and widest point
  Any areas or measurements are approximate

# BRIDGE STREET

# **APARTMENT 25**



### TWO BEDROOM, FOURTH FLOOR WITH TERRACE

777 sq ft   72.2 sq m		
LOUNGE/KITCHEN	19'2" x 17'1"	584cm x 522cm
BATHROOM	9'2" x 5'4"	280cm x 164cm
BEDROOM 1	14'1" x 9'6"	431cm x 292cm
EN SUITE	8'8" x 4'9"	268cm x 150cm
BEDROOM 2	12'8" x 9'4"	389cm x 287cm
TERRACE	17'8" x 3'9"	544cm x 118cm

- Measurement taken at longest and widest point
  Any areas or measurements are approximate



45 | The Millhouse The Millhouse | 46



### TWO BEDROOM, FOURTH FLOOR WITH TERRACE

772 sq ft   71.8 sq m		
LOUNGE/KITCHEN	19'2" x 15'6"	585cm x 477cm
BATHROOM	8'2" x 6'4"	249cm x 194cm
BEDROOM 1	13'1" x 8'4"	400cm x 258cm
EN SUITE	7'3" x 6'3"	222cm x 193cm
BEDROOM 2	10'6" x 8'4"	322cm x 257cm
TERRACE	16'5" x 4'1"	502cm x 125cm





# **APARTMENT 27**



### TWO BEDROOM, FOURTH FLOOR WITH TERRACE

836 sq ft   77.7 sq m		
LOUNGE/KITCHEN	17'5" x 17'4"	535cm x 532cm
BATHROOM	7'2" x 6'4"	218cm x 196cm
BEDROOM 1	10'6" x 9'5"	312cm x 290cm
EN SUITE	7'3" x 5'2"	222cm x 158cm
BEDROOM 2	9'6" x 9'6"	291cm x 292cm
TERRACE	15'2" x 4'1"	465cm x 125cm

<sup>•</sup> Measurement taken at longest and widest point



47 | The Millhouse The Millhouse | 48

Any areas or measurements are approximate



TWO BEDROOM, FOURTH FLOOR

638 sq ft   59.3 sq m		
LOUNGE/KITCHEN	17'6" x 13'1"	536cm x 402cm
BATHROOM	7'5" x 6'4"	228cm x 196cm
BEDROOM 1	12'1" x 10'7"	369cm x 325cm
EN SUITE	7'3" x 4'7"	222cm x 143cm
BEDROOM 2	11'1" x 10'8"	337cm x 329cm

- Measurement taken at longest and widest point
  Any areas or measurements are approximate

BRIDGE STREET

# **APARTMENT 29**



### TWO BEDROOM, FOURTH FLOOR

684 sq ft   63.6 sq m		
LOUNGE/KITCHEN	17'6" x 13'1"	535cm x 402cm
BATHROOM	8'0" x 6'6"	245cm x 201cm
BEDROOM 1	11'8" x 11'3"	358cm x 344cm
EN SUITE	7'3" x 5'4"	224cm x 164cm
BEDROOM 2	11'4" x 9'5"	349cm x 291cm
REDKOOM 2	11'4" X 9'5"	349CM X 291CM

- Measurement taken at longest and widest point
  Any areas or measurements are approximate



The Millhouse | 50 49 | The Millhouse



215cm x 142cm

377cm x 288cm

### TWO BEDROOM, FOURTH FLOOR

727 sq ft | 67.5 sq m

**EN SUITE** 

BEDROOM 2

	·	
LOUNGE/KITCHEN	18'1" x 16'2"	552cm x 494cm
BATHROOM	7'1" x 6'3"	216cm x 191cm
BEDROOM 1	11'9" x 9'4"	362cm x 288cm

7'1" x 4'7"

12'4" x 9'5"

- Measurement taken at longest and widest point
  Any areas or measurements are approximate

# **APARTMENT 31**



### THREE BEDROOM, FIFTH FLOOR WITH TERRACE

1350 sq ft   125.5	sq m	
LOUNGE/DINING	21'7" x 20'1"	661cm x 614cm
KITCHEN	12'8" x 7'5"	391cm x 231cm
BATHROOM	9'2" x 6'3"	283cm x 191cm
BEDROOM 1	18'3" x 15'3"	558cm x 467cm
EN SUITE	9'3" x 6'2"	283cm x 188cm
BEDROOM 2	13'0" x 9'7"	397cm x 295cm
ENSUITE	9'6" x 4'7"	293cm x 142cm
BEDROOM 3	13'0" x 12'6"	397cm x 383cm
TERRACE	30'5" x 16'8"	929cm x 514cm
TERRACE	51'7" x 3'3"	1572cm x 102cm

- Measurement taken at longest and widest point
  Any areas or measurements are approximate



51 | The Millhouse The Millhouse | 52

BRIDGE STREET



### THREE BEDROOM, FIFTH FLOOR WITH TERRACE

1310 sq ft   121.7 sq m		
LOUNGE/KITCHEN	24'1" x 20'3"	735cm x 619cm
BATHROOM	9'5" x 7'2"	290cm x 220cm
BEDROOM 1	16'4" x 13'7"	502cm x 417cm
EN SUITE	9'7" x 5'3"	296cm x 163cm
BEDROOM 2	13'1" x 12'4"	400cm x 379cm
BEDROOM 3	9'7" x 9'5"	294cm x 290cm
TERRACE	31'9" x 4'1"	973cm x 125cm
TERRACE	9'6" x 3'3"	292cm x 102cm

- Measurement taken at longest and widest point
  Any areas or measurements are approximate





### TWO BEDROOM, FIFTH FLOOR WITH TERRACE

944 sq ft   87.7 sq m		
LOUNGE/DINING	24'1" x 15'2"	737cm x 463cm
KITCHEN	13'5" x 8'6"	413cm x 263cm
BATHROOM	9'6" x 6'4"	293cm x 195cm
BEDROOM 1	13'4" x 9'2"	408cm x 280cm
ENSUITE	7'5" x 6'5"	230cm x 198cm
BEDROOM 2	12'6" x 9'7"	385cm x 295cm
TERRACE	24'1" x 3'3"	737cm x 102cm

- Measurement taken at longest and widest point
- Any areas or measurements are approximate



53 | The Millhouse The Millhouse | 54



### THREE BEDROOM, FIFTH FLOOR WITH TERRACE

1040 sq ft	96.7	sq	m
------------	------	----	---

· '		
LOUNGE/DINING	17'1" x 15'7"	520cm x 480cm
KITCHEN	9'5" x 9'3"	289cm x 285cm
BATHROOM	9'4" x 6'3"	285cm x 192cm
BEDROOM 1	13'7" x 10'1"	418cm x 309cm
ENSUITE	9'4" x 8'2"	288cm x 251cm
BEDROOM 2	13'0" x 9'4"	398cm x 285cm
BEDROOM 3	13'7" x 9'0"	418cm x 275cm
TERRACE	42'0" x 3'3" x 6'1"	1283cm x 102cm
		(widens to 186cm

<sup>•</sup> Measurement taken at longest and widest point



# THE MILLHOUSE LOCATION



Any areas or measurements are approximate

